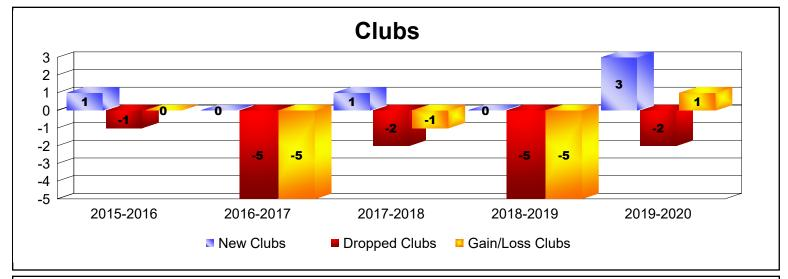
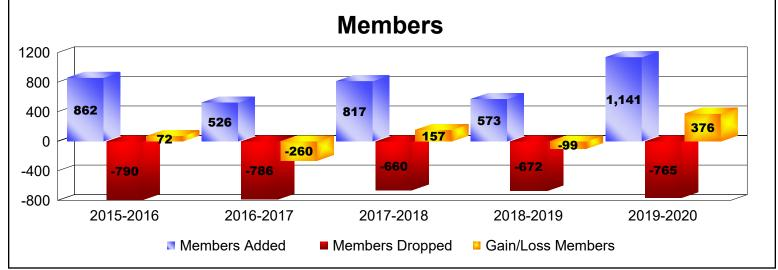
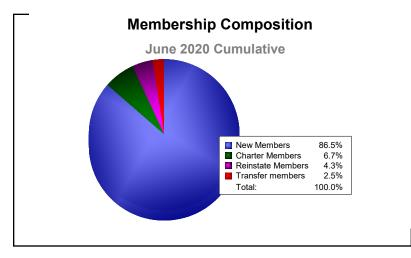
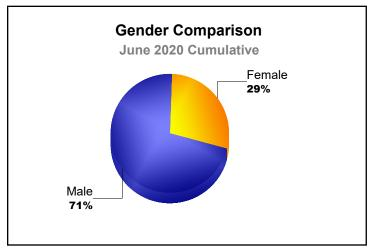
District 335 B As of June 2020 Cumulative

Year	New Clubs	Dropped Clubs	Gain/ Loss Clubs	New Members	Charter Members	Reinstate Members	Transfer Members	Total Member Added	Total Members Dropped	Gain/ Loss Members
2015-2016	1	-1	0	805	31	7	19	862	-790	72
2016-2017	0	-5	-5	480	0	20	26	526	-786	-260
2017-2018	1	-2	-1	739	30	14	34	817	-660	157
2018-2019	0	-5	-5	556	0	8	9	573	-672	-99
2019-2020	3	-2	1	987	76	49	29	1141	-765	376
Average	1	-3	-2	713	27	20	23	784	-735	49









MBR0065 Page 1 of 1 7/7/2020 3:43:57AM